## INSTALLATION INSTRUCTIONS

## Clinic Service Sink 7H537 Pedestal Base



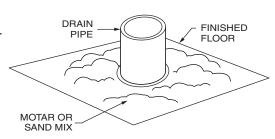
**Introduction:** Thank you for selecting our products...products which have been the benchmarks of fine quality for years. To help insure that the installation process will proceed smoothly, please read these instructions carefully before you begin. Also, review the recommended tools and materials list; carefully unpack and examine your new plumbing fixture.

A CAUTION: PRODUCT IS FRAGILE. TO AVOID BREAKAGE AND POSSIBLE INJURY HANDLE WITH CARE!

NOTE: Pictures may not exactly define contour of components

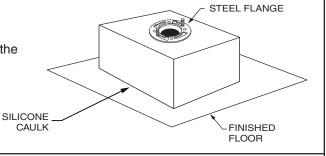
#### PEDESTAL INSTALLATION INSTRUCTIONS

- a. Secure drain pipe to floor (mortar or sand mix, brace as necessary).
- b. Cut the pipe so that the install flange sits on the pedestal. We recommend using a metal flange.
- c. Apply 1/2" to 1" of mortar or sand mix to the floor to bed the pedestal in place.

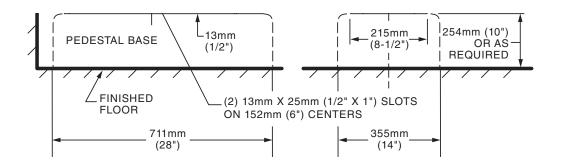


- a. Place the pedestal in desired position over drain
  - b. Put the bolts in the flange and tape in place on the bottom of the flange to keep the bolts from falling through the flange.
  - c. Install metal flange to drain line.

NOTE: Metal flange sold separately



## ROUGH-IN



NOTE: Flush pipe not included

# FIAT PRODUCTS® LIMITED ONE YEAR WARRANTY

FIAT Products, LLC offers a limited warranty on FIAT Products to the original Purchaser consumer, both residential and commercial. These products shall be free of defects in material and workmanship for a period of One Year.

Under this warranty FIAT Products will, at its sole discretion, upon receipt of a written claim and proof of purchase, either (1) repair the product, (2) replace the product or any part therein with a FIAT Product of equal or similar type and size, or (3) refund to the consumer the wholesale price of the product received by FIAT Products. If FIAT Products elects to refund the wholesale price to the consumer, FIAT Products shall have no further obligation to its wholesale customer, or any contractor with respect to such product. Goods proven to be defective will be replaced after proper inspection, but no claims for damages incurred or for work done thereon will be allowed. Replacements when supplied will be shipped at no cost to the consumer.

This warranty does not apply to local building code compliance. Since local building codes vary considerably, the purchaser of the product should check with a local building or plumbing contractor to ensure local code compliance before installation.

#### This warranty will be void if:

1) the product has been moved from its initial place of installation; 2) if it has been subjected to faulty maintenance, abuse, misuse, accident or other damage; 3) if it was not installed in accordance with FIAT Products instructions; or 4) if it has been modified in a manner inconsistent with the product as shipped by FIAT Products.

This warranty DOES NOT COVER any damages caused by the use of non-approved cleaners, improper installations or excessive abuse.

FIAT Products' right to repair or exchange the product under this warranty does not cover any labor or other costs of removal or installation including any costs of any surround material such as tile or marble.

FIAT Products is not responsible for any other incidental or consequential damages attributed to a product defect or to the repair or exchange of a defective product, all of which are expressly excluded from this warranty. (Some states or provinces do not allow the exclusion or limitation of implied warranties, so this exclusion may not apply to you.)

This warranty gives you specific rights. You may have other statutory rights that may vary from state to state or province to province, in which case this warranty does not affect such statutory rights.

In the United States & Canada:

FIAT Products, LLC 4515 E. 139th Street Grandview, MO 64030 Attention: Customer Care Manager www.fiatproducts.com

THIS WARRANTY IS NOT TRANSFERABLE FROM ORIGINAL CONSUMER PURCHASER.